

Today's topics

- 1. How is Erasmus going digital?
- 2. What is EWP?
- 3. How to connect?
- 4. Results and impact
- 5. Wrap up









EUF in short

- Ambitious and results oriented
- Focus on shaping EU policy
- Universities pooling ideas, expertise and contacts
- Working closely with governments, student organisations and EU institutions
- Offices in Luxembourg and Brussels



an alliance of Universities for the modernisation of the EHEA

Quality mobility

Employability

Digital HE

Policy innovation

Active Citizenship

Student mobility
Double Degrees
Staff trainings
Summer Schools

Knowledge triangle
Dual education
Entrepreneurial skills

ICT for management Blended learning Social dimension Attractiveness EHEA European Citizenship Human Rights

Actions

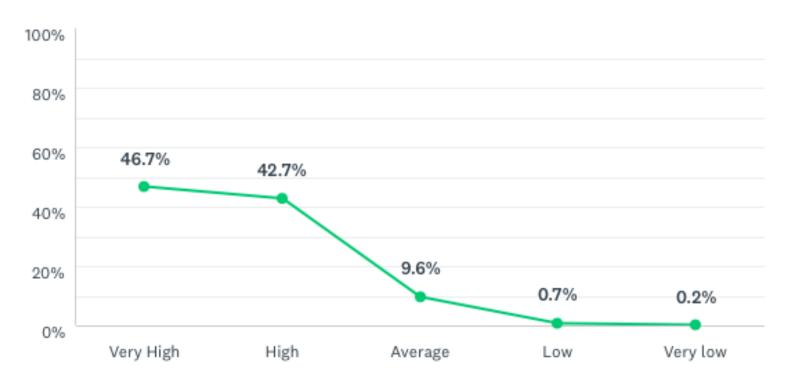


Unknown International Relations Officer, circa 2013



In your opinion, the workload surrounding the management of Erasmus+ exchanges is

Answered: 978 Skipped: 72







launched in 2016



launched in 2017



launched in 2018



to be launched in 2020





Student interface + Dashboard for IROs



Student interface



University to university data exchange





- Enable **interoperability** and electronic exchange of data among universities
- Interconnect <u>all</u> +5000 ECHE holders
- Digitise <u>all</u> keys steps of mobility workflows
- Ensure readiness of core services well before the start of the next programme





- network
- dashboard

- competence centre
- open source uni. alliance

The EWP network

- Live since mid-December 2018
 - After 1.5 years of development
 - And 1.5 years of testing
- All universities who have their own SIS
 - And want to continue to use their existing tools
 - No fees, licenses or royalties
 - Enabling safe & electronic data exchange



The Erasmus Dashboard

- Live since February 2018, around 1000 universities already have access
- Public infrastructure, free of charge for all ECHE holders
- Cloud based and already integrated with OLA and App







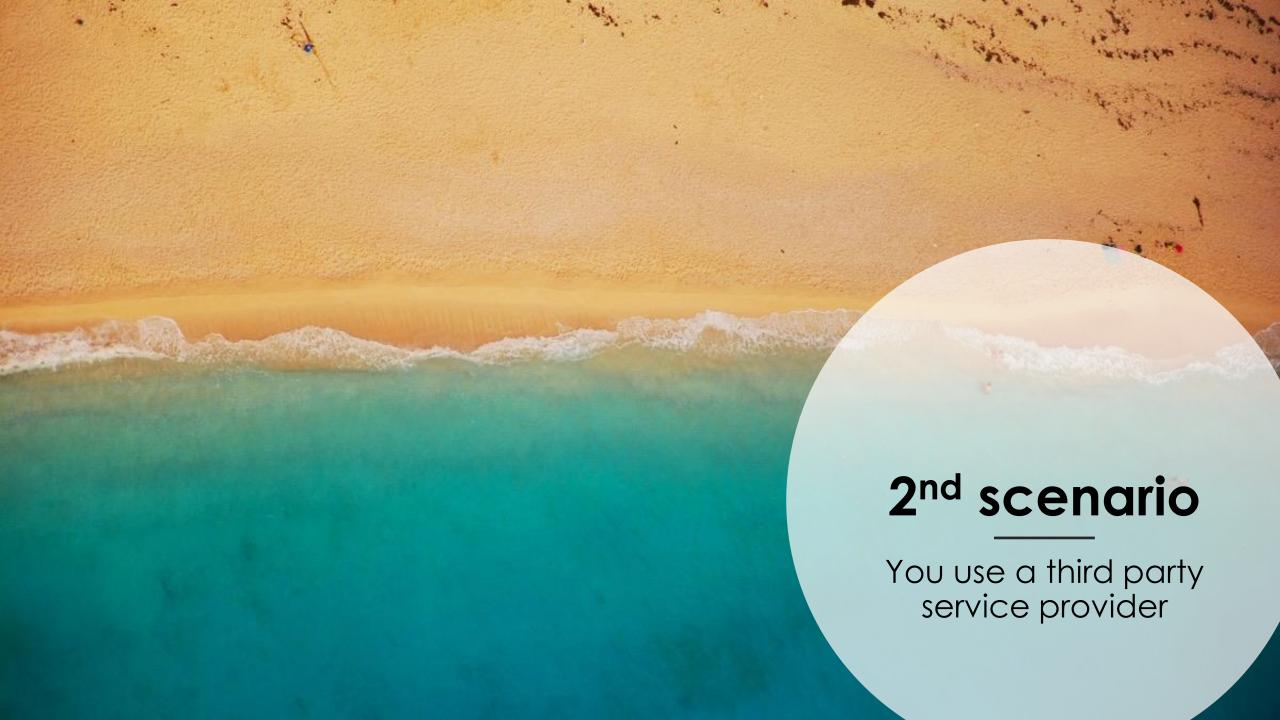
Connect it directly to the EWP network!

- Each university takes care of upgrading own IT system
- As per the parameters and data model defined by EWP
- All the documentation your IT teams will need is in the EWP Competence Centre:

https://www.erasmuswithoutpaper.eu/cc



We provide the tools & your IT team ensures implementation




Make sure they connect you to EWP!

- Several of the biggest third party
 providers are integrating EWP so to
 automatically connect you.
- Get in touch with them and check when the service will be available.











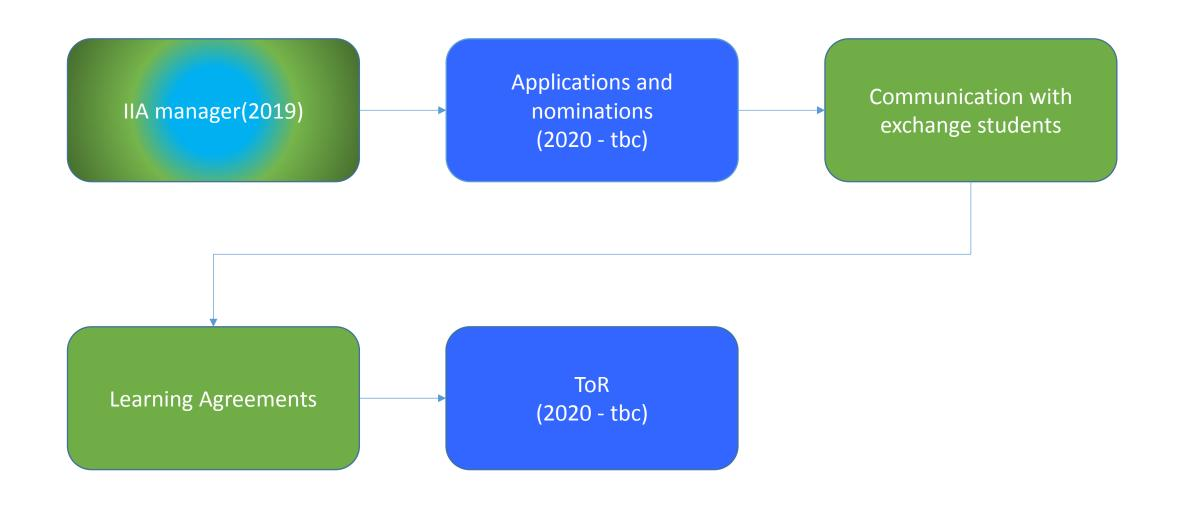


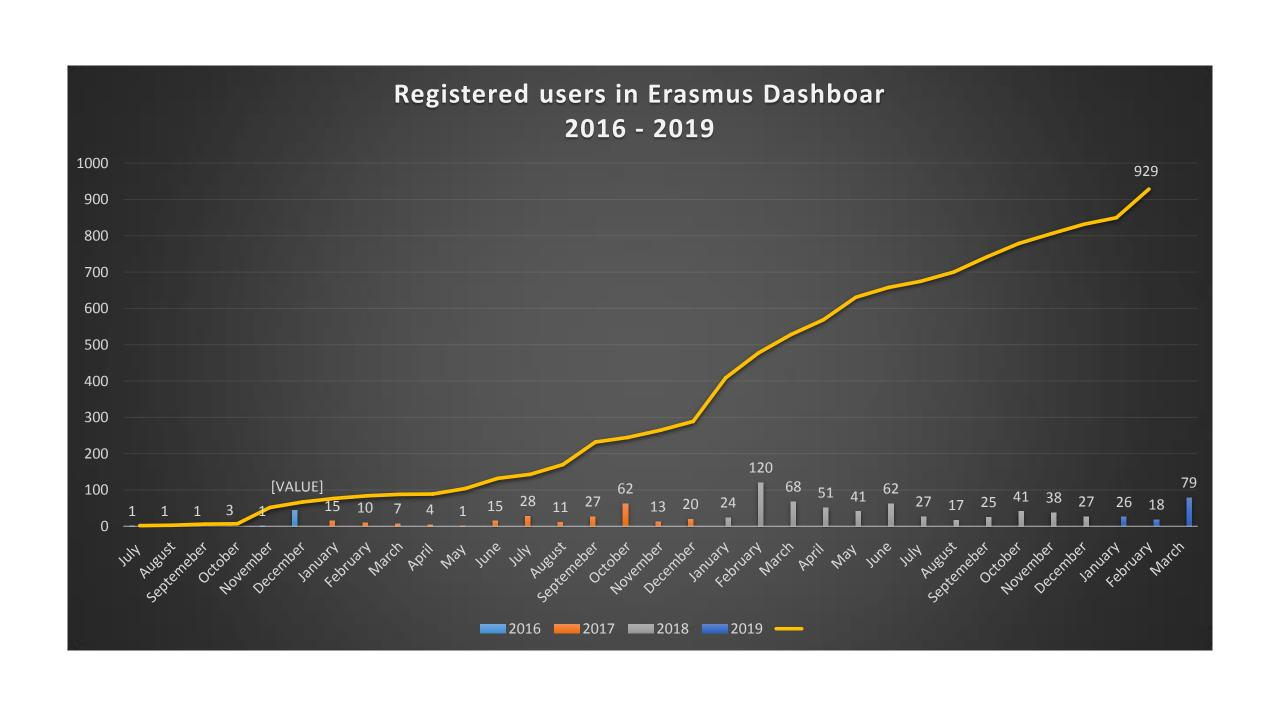


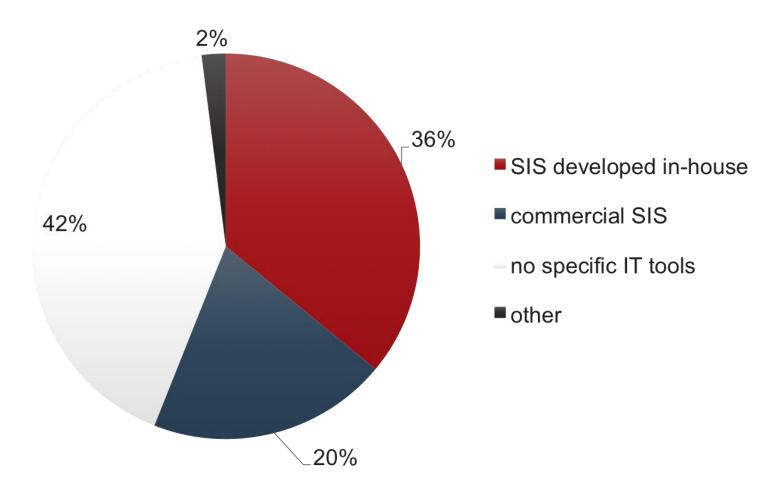
Use the EWP Dashboard

- Request an account online
- Stress test it with your team and/or groups of students
- Enjoy the full integration with the OLA and Erasmus App as the system continues to grow

Erasmus Dashboard functionality







Mapping of IT infrastructure among ECHE holders

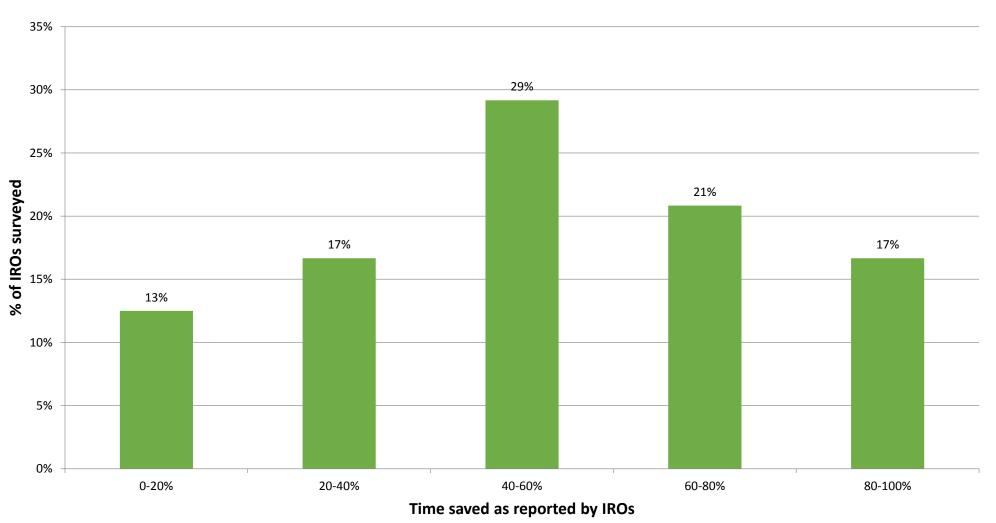


Does IT work?

- All tools tested thoroughly before launch
- Network uptime: 100%
- Network demo by IROs <u>here</u>
- OLA 87% of students would recommend to colleagues
- Dashboard 93% of IROs: would recommend to colleagues



OLA efficiency gains







Wrapping up

	Own SIS	Third party SIS	Dashboard
Fees or licenses costs?	No	Yes	No
Setup effort?	Yes	Depends on provider	No
Power users?	Yes	Yes	No
Full functionality?	Yes	Depends on provider	2020

Practical tips










Start testing.

(because unicorns don't exist)

Involve partners and students.

And ensure leadership, IRO and IT work in concert.



Thank you for your attention!

João Bacelar

Executive manager

European University Foundation

Email: joao.bacelar@uni-foundation.eu

